### 31-1 Hannaford Drive

**South Burlington, Vermont** 



### **AVAILABLE FOR LEASE:**

### PAD SITES AVAIALBLE

- Multiple pad sites available at Southland!
- Conveniently located off Route 7, one of the most travelled corridors in the Greater Burlington market!
- Take advantage of high traffic counts
  - Average Daily Count: 35,500
- Current tenants include: Lowe's, Burger King, Olive Garden, M&T Bank, Crunch Fitness, and Alpine Shop





## Southland Pad Sites

#### **South Burlington, Vermont**



### **AVAILABLE FOR LEASE:**

**Building D:**  $230 \times 60 = 13,800 \text{ SF.}$ 

\$75,000.00 per year

**Building E:**  $165 \times 60 = 9,900 \text{ SF.}$ 

\$65,000 per year

**Building F:**  $180 \times 60 = 10,800 \text{ SF.}$ 

\$60,000 per year

**Building G:**  $185 \times 60 = 11,100 \text{ SF.}$ 

\$50,000 per year

**Building H:**  $138 \times 60 = 8,400 \text{ SF}$ 

\$60,000 per year

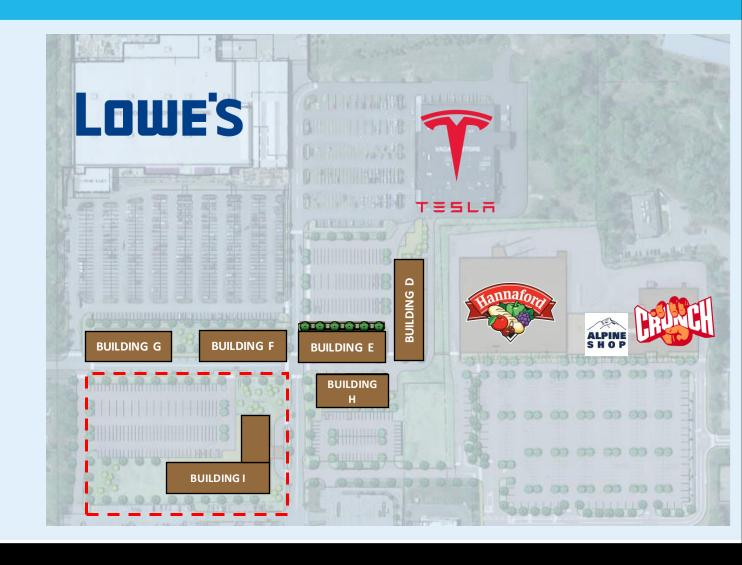
**Building I:**  $260 \times 70 \& 120 \times 60 =$ 

15,400 SF (Footprint).

Planned/Permitted for 95

room hotel.

**Under agreement** 





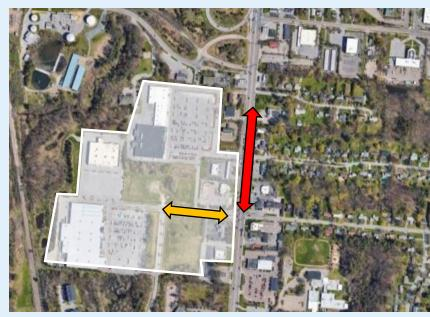
# Southland Pad Site

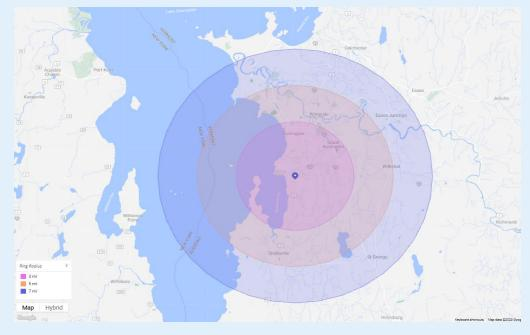
### **South Burlington, Vermont**



### **AVAILABLE FOR LEASE:**

Daily Traffic Count	=35,594
Daily Traffic Count	=5,043
Avg Weekly Visits	8,716





	3 miles	5 miles	7 miles
Population	44,794	72,421	105,367
Households	17,983	29,127	42,896
Avg Household Income	\$82,433	\$76,893	\$80,661







# Southland Pad Site

### **South Burlington, Vermont**



To set up a showing, call or email Kendra Kenney.

Pomerleau Real Estate 69 College Street Burlington, VT 05401

In partnership with:



Information herein is believed to be accurate but is not warranted. All figures and information should be independently confirmed. This flyer is not a legally binding offer to sell or lease property. Please seek competent legal and financial advice. Pomerleau Real Estate represents the owner in this transaction.

